8:35 pm

# Chinese Bowling Club

### **Classic Bowling Center**

Lanes 1 - 32

Page 1

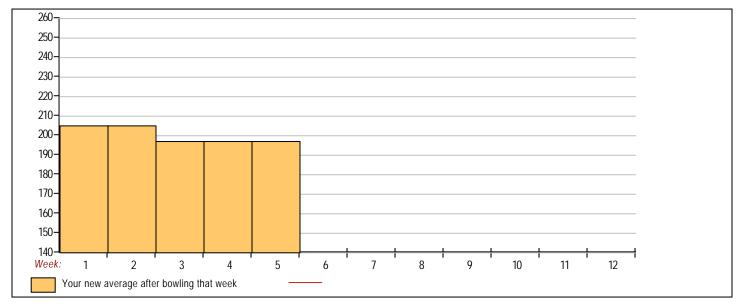
Note: This report includes information through July 9 which is Week 5 of 12

Se	Sean Kang's Bowling Record - Team 8: Team 8																		
Week No.	Bowling Date	Old Avg	Old HDCP	-1-	HDCP -23- Total Total Pins					Average Change ns New - Old> +/-						High Game	High Sers	HDCP Game	HDCP Sers
1	06/11/24	bk207	11	168	217	230	615	648	615	3	205.00	- 0	0.00	=	205.00	230	615	241	648
2	06/18/24	bk207	11	a207	a207	a207	621	654	615	3	205.00	- 20	5.00	=	0.00	230	615	241	648
3	06/25/24	bk207	11	179	193	199	571	604	1186	6	197.67	- 20	5.00	=	-7.33	230	615	241	648
4	07/02/24	bk207	11	a207	a207	a207	621	654	1186	6	197.67	- 19	7.67	=	0.00	230	615	241	648
5	07/09/24	bk207	11	a207	a207	a207	621	654	1186	6	197.67	- 19	7.67	=	0.00	230	615	241	648

<100	<u>100's</u>	125's	<u>150's</u>	<u>175's</u>	200's	225's	250's	275's	<u>300's</u>
<400	400's	<u>450's</u>	<u>500's</u>	3 <u>550's</u> 1	600's	<u>650's</u>	700's	750's	800's
		Avg	of Game 1 173.50		of Game 2 205.00		Game 3 4.50		
High game of 230 on w Low game of 168 on w		•	eries of 615 o eries of 571 o			h average of 2 w average of 1		0	

High Scores by Game

Game #1: 179 on week 3 Game #2: 217 on week 1 Game #3: 230 on week 1



8:35 pm

# **Chinese Bowling Club**

## **Classic Bowling Center**

Page 1 Lanes 1 - 32

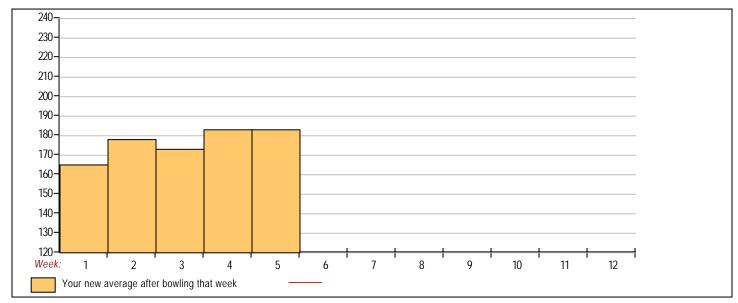
Note: This report includes information through July 9 which is Week 5 of 12

W	Willy Cho's Bowling Record - Team 8: Team 8																
Week No.	Bowling Date	Old Avg	Old HDCP	-1-	HDCP 23- Total Total Pins Gr				ns	Average New - Ol	-	High Game	High Sers	HDCP Game	HDCP Sers		
1	06/11/24	bk182	34	127	184	185	496	598	496	3	165.33 - 0	).00	= 165.33	185	496	219	598
2	06/18/24	bk182	34	203	186	188	577	679	1073	6	178.83 - 16	5.33	= 13.50	203	577	237	679
3	06/25/24	bk182	34	147	143	201	491	593	1564	9	173.78 - 17	78.83	= -5.06	203	577	237	679
4	07/02/24	173	42	215	192	225	632	758	2196	12	183.00 - 17	73.78	= 9.22	225	632	267	758
5	07/09/24	183	33	164	224	168	556	655	2752	15	183.47 - 18	33.00	= 0.47	225	632	267	758

<100	<u>100's</u>	<u>125's</u>	<u>150's</u>	<u>175's</u>	<u>200's</u>	225's	250's	275's	<u>300's</u>
<400	400's	<b>450's</b>	<u>500's</u>	550's	<b>600's</b>	<u>650's</u>	700's	750's	800's
		Avg	of Game 1 171.20		of Game 2 185.80		<b>Game 3</b> 3.40		
High game of 225 on Low game of 127 on V		0	eries of 632 c eries of 491 o			, 0	183.47 after bo 65.33 after bo	Ū	

High Scores by Game

Game #1: 215 on week 4 Game #2: 224 on week 5 Game #3: 225 on week 4



#### 7/12/2024 Tuesday

# Chinese Bowling Club

## **Classic Bowling Center**

Lanes 1 - 32

Page 1

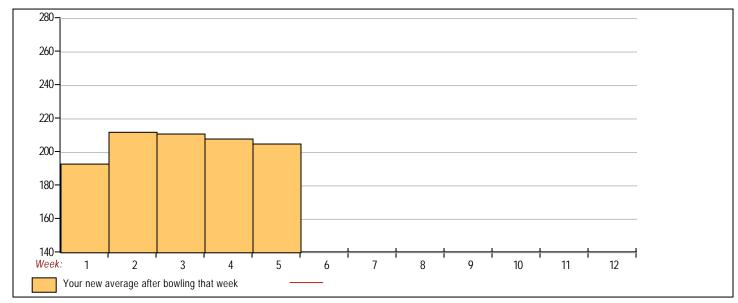
Note: This report includes information through July 9 which is Week 5 of 12

Th	Thomas Pak's Bowling Record - Team 8: Team 8																	
Week	Bowling	Old	Old		HDCP					Average Change				High High	HDCP	HDCP		
No.	Date	Avg	HDCP	-1-	-2-	-3-	Total	Total	Pins Gms New - Old> +/-			Game	Sers	Game	Sers			
1	06/11/24	bk205	13	218	170	193	581	620	581	3	193.67 -	0.00	=	193.67	218	581	231	620
2	06/18/24	bk205	13	247	264	185	696	735	1277	6	212.83 -	193.67	=	19.17	264	696	277	735
3	06/25/24	bk205	13	215	180	234	629	668	1906	9	211.78 -	212.83	=	-1.06	264	696	277	735
4	07/02/24	211	8	168	205	221	594	618	2500	12	208.33 -	211.78	=	-3.44	264	696	277	735
5	07/09/24	208	10	159	212	207	578	608	3078	15	205.20 -	208.33	=	-3.13	264	696	277	735

<100	<u>100's</u>	<u>125's</u>	<u>150's</u>	<u>175's</u>	<u>200's</u>	225's	<b>250's</b>	<u>275's</u>	<u>300's</u>
<400	400's	450's	<u>500's</u>	<u>550's</u>	600's	650's	700's	750's	800's
		Avg	of Game 1 201.40		of Game 2 206.20		Game 3 8.00		
High game of 264 on Low game of 159 on		0	series of 696 o eries of 578 o				212.83 after bo 93.67 after bo	0	

High Scores by Game

Game #1: 247 on week 2 Game #2: 264 on week 2 Game #3: 234 on week 3



8:35 pm