Tuesday 8:35 pm

Classic Bowling Center

Lanes 1 - 32

Note: This report includes information through July 9 which is Week 5 of 12

All	bert Wan's	s Bowl	ing Red	cord -	Team	31: T	eam 3	1											
Week No.	Bowling Date	Old Avg	Old HDCP	-1-	-2-	-3-	Total	HDCP Total	Pins Gm	าร			ge Cha Old>	_		High Game	High Sers	HDCP Game	HDCP Sers
1	06/11/24	bk160	54	179	152	203	534	696	534	3	178.00	-	0.00	=	178.00	203	534	257	696
2	06/18/24	bk160	54	137	148	149	434	596	968	6	161.33	-	178.00	=	-16.67	203	534	257	696
3	06/25/24	bk160	54	163	145	137	445	607	1413	9	157.00	-	161.33	=	-4.33	203	534	257	696
4	07/02/24	157	56	145	181	169	495	663	1908	12	159.00	-	157.00	=	2.00	203	534	257	696
5	07/09/24	159	54	156	207	118	481	643	2389	15	159.27	-	159.00	=	0.27	207	534	261	696

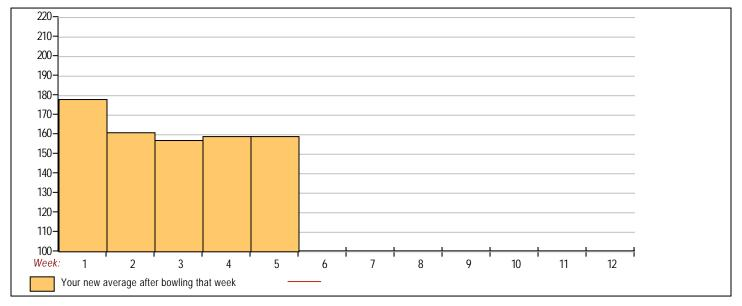
<100	100's	125's	150's	175's	200's	225's	250's	275's	300's
	1	6	4	2	2				
					600's		700's	750's	800's

Avg of Game 1 Avg of Game 2 Avg of Game 3 156.00 166.60 155.20

High game of 207 on week 5 Low game of 118 on week 5 High series of 534 on week 1 Low series of 434 on week 2 High average of 178.00 after bowling week 1 Low average of 157.00 after bowling week 3

High Scores by Game

Game #1: 179 on week 1 Game #2: 207 on week 5 Game #3: 203 on week 1



Tuesday 8:35 pm

Classic Bowling Center

Lanes 1 - 32

Note: This report includes information through July 9 which is Week 5 of 12

Ald	on Evans'	s Bowl	ling Re	cord -	- Team	31 : T	eam 3	1											
Week No.	Bowling Date	Old Avg	Old HDCP	-1-	-2-	-3-	Total	HDCP Total	Pins Gm	ıs	Ave Nev		e Cha Old:	_		_	High Sers	HDCP Game	HDCP Sers
3	06/25/24	bk138	0				0	0	0	0		-	0.00	=	0.00	0	0		
4	07/02/24	bk138	0				0	0	0	0		-	0.00	=	0.00	0	0		
5	07/09/24	bk138	73	164	138	201	503	722	503	3	167.67	-	0.00	=	167.67	201	503	274	722

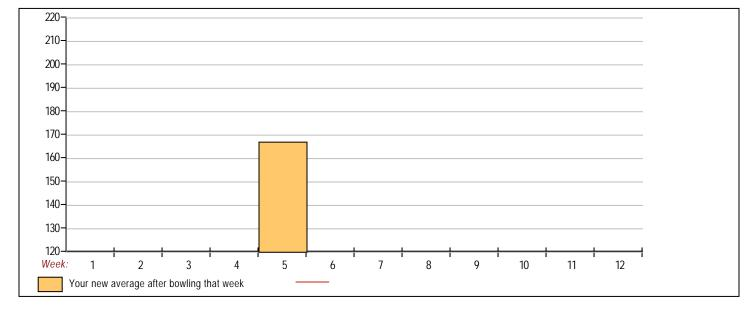
<100	100's	125's	150's	175's	200's	225's	250's	275's	300's
		1	1		1				
<400	400's	450's	<u>500's</u>	550's	600's	650's	700's	750's	800's

Avg of Game 1 Avg of Game 2 Avg of Game 3 164.00 138.00 201.00

High game of 201 on week 5 Low game of 138 on week 5 High series of 503 on week 5 Low series of 503 on week 5 High average of 167.67 after bowling week 5 Low average of 167.67 after bowling week 5

High Scores by Game

Game #1: 164 on week 5 Game #2: 138 on week 5 Game #3: 201 on week 5



Tuesday 8:35 pm

Classic Bowling Center

Lanes 1 - 32

Note: This report includes information through July 9 which is Week 5 of 12

Tra	ayon Cam	pbell's	Bowlin	ng Red	cord -	Team	31: Te	eam 31						
Week No.	Bowling Date	Old Avg	Old HDCP	-1-	-2-	-3-	Total	HDCP Total	Pins Gm	ıs	Average Change New - Old> +/-	High High Game Sers		HDCP Sers
1	06/11/24	bk196	21	208	161	220	589	652	589	3	196.33 - 0.00 = 196.33	220 589	241	652
2	06/18/24	bk196	21	198	110	175	483	546	1072	6	178.67 - 196.33 = -17.67	220 589	241	652
3	06/25/24	bk196	21	223	136	203	562	625	1634	9	181.56 - 178.67 = 2.89	223 589	244	652
4	07/02/24	186	30	185	159	171	515	605	2149	12	179.08 - 181.56 = -2.47	223 589	244	652
5	07/09/24	186	30	182	203	161	546	636	2695	15	179.67 - 179.08 = 0.58	223 589	244	652

<100	100's	125's	150's	175's	200's	225's	250's	275's	300's
	1	1	4	4	5				
		450's					700's	750's	800's

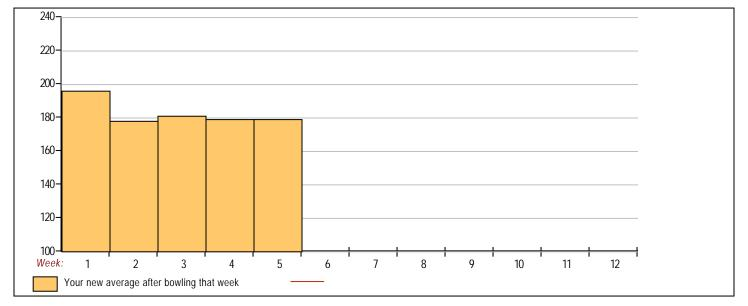
 Avg of Game 1
 Avg of Game 2
 Avg of Game 3

 199.20
 153.80
 186.00

High game of 223 on week 3 Low game of 110 on week 2 High series of 589 on week 1 Low series of 483 on week 2 High average of 196.33 after bowling week 1 Low average of 178.67 after bowling week 2

High Scores by Game

Game #1: 223 on week 3 Game #2: 203 on week 5 Game #3: 220 on week 1



Page 1

Tuesday 8:35 pm

Classic Bowling Center

Lanes 1 - 32

Note: This report includes information through July 9 which is Week 5 of 12

Va	cant 's Bo	wling	Record	d - Te	am 31:	Tear	n 31										
Week No.	Date	Old Avg	Old HDCP	-1-	-2-	-3-	Total		Pins	Gms		age Change- · Old> +/-			Sers	HDCP Game	HDCP Sers
5	07/09/24	140	72				0	0		0 0	-	0.00 =	0.00	0	0		
	<100	<u> </u>	100's		125's	_	150's	17	<u>5's</u>	200's	225's	250's		75's	30	<u>0's</u>	
	<400)	400's	4	450's		500's	55	0's_	600's	650's	700's	7	50's	80	0's	

Avg of Game 1 Avg of Game 2 Avg of Game 3

High game of 0 on week 0 Low game of 0 on week 0

High series of 0 on week 0 Low series of 0 on week 0 High average of 0.00 after bowling week 5 Low average of 0.00 after bowling week 5

High Scores by Game

Game #1: 0 on week 0 Game #2: 0 on week 0 Game #3: 0 on week 0

