Classic Bowling Center

Lanes 1 - 32

Note: This report includes information through July 9 which is Week 5 of 12

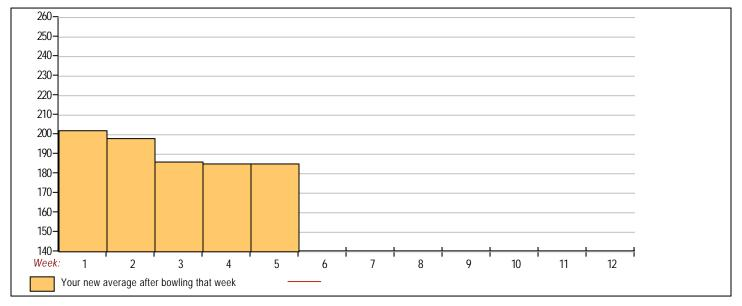
Th	ai Tran's l	Bowlin	g Reco	rd - T	eam 2	8: Tea	m 28							
Week No.	Bowling Date	Old Avg	Old HDCP	-1-	-2-	-3-	Total	HDCP Total	Pins Gm	ıs	Average Change New - Old> +/-	High High Game Sers	HDCP Game	HDCP Sers
1	06/11/24	bk175	40	158	247	203	608	728	608	3	202.67 - 0.00 = 202.67	247 608	287	728
2	06/18/24	bk175	40	180	187	216	583	703	1191	6	198.50 - 202.67 = -4.17	247 608	287	728
3	06/25/24	bk175	40	144	167	180	491	611	1682	9	186.89 - 198.50 = -11.61	247 608	287	728
4	07/02/24	186	30	157	192	197	546	636	2228	12	185.67 - 186.89 = -1.22	247 608	287	728
5	07/09/24	185	31	159	227	169	555	648	2783	15	185.53 - 185.67 = -0.13	247 608	287	728

<100	100's	125's	150's	175's	200's	225's	250's	275's	300's
		1	5	5	2	2			
<400	400's	450's	500's	550's	600's	650's	700's	750's	800's
		1	1	2	1				

High game of 247 on week 1 Low game of 144 on week 3 High series of 608 on week 1 Low series of 491 on week 3 High average of 202.67 after bowling week 1 Low average of 185.53 after bowling week 5

High Scores by Game

Game #1: 180 on week 2 Game #2: 247 on week 1 Game #3: 216 on week 2



Classic Bowling Center

Lanes 1 - 32

Note: This report includes information through July 9 which is Week 5 of 12

Yo	rk Kwan's	Bowl	ing Red	cord -	Team	28: T	eam 28	3										
Week No.	Bowling Date	Old Avg	Old HDCP	-1-	-2-	-3-	Total	HDCP Total	Pins Gm	S	Aver New	age Cha - Old	_		High Game	High Sers	HDCP Game	HDCP Sers
1	06/11/24	bk173	42	129	120	126	375	501	375	3	125.00 -	0.00	=	125.00	129	375	171	501
2	06/18/24	bk173	42	a173	a173	a173	519	645	375	3	125.00 -	125.00	=	0.00	129	375	171	501
3	06/25/24	bk173	42	180	161	128	469	595	844	6	140.67 -	125.00	=	15.67	180	469	222	595
4	07/02/24	bk173	42	190	141	141	472	598	1316	9	146.22 -	140.67	=	5.56	190	472	232	598
5	07/09/24	163	51	168	172	188	528	681	1844	12	153.67 -	146.22	=	7.44	190	528	239	681

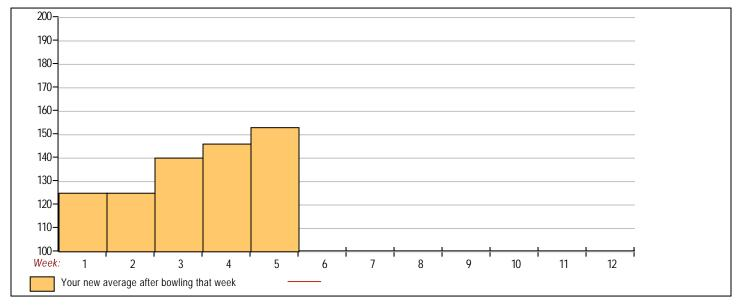
<100	100's	125's	150's	175's	200's	225's	250's	275's	300's
	1	5	3	3					
<400	400's	450's	500's	550's	600's	650's	700's	750's	800's
1		2	1						

Avg of Game 1 Avg of Game 2 Avg of Game 3 166.75 148.50 145.75

High game of 190 on week 4 Low game of 120 on week 1 High series of 528 on week 5 Low series of 375 on week 1 High average of 153.67 after bowling week 5 Low average of 125.00 after bowling week 1

High Scores by Game

Game #1: 190 on week 4 Game #2: 172 on week 5 Game #3: 188 on week 5



Classic Bowling Center

Lanes 1 - 32

Note: This report includes information through July 9 which is Week 5 of 12

Va	cant 's Bo	wling	Record	d - Te	am 28	Tean	1 <mark>28</mark>												
Week No.	Bowling Date	Old Avg	Old HDCP	-1-	-2-	-3-	Total	HDCP Total	Pins	Gms		Avera New -	_	_		High Game	High Sers	HDCP Game	HDCP Sers
1	06/11/24	140	72	v140	v140	v140	420	636		0	0	-	0.00	=	0.00	0	0		
2	06/18/24	140	72	v140	v140	v140	420	636	(0	0	-	0.00	=	0.00	0	0		
3	06/25/24	140	72	v140	v140	v140	420	636	(0	0	-	0.00	=	0.00	0	0		
4	07/02/24	140	0				0	0	(0	0	-	0.00	=	0.00	0	0		
5	07/09/24	140	72	v140	v140	v140	420	636	(0	0	-	0.00	=	0.00	0	0		

<100	100's	125's	150's	175's	200's	225's	250's	275's	300's
<400	400's	450's	500's	550's	600's	650's	700's	750's	800's

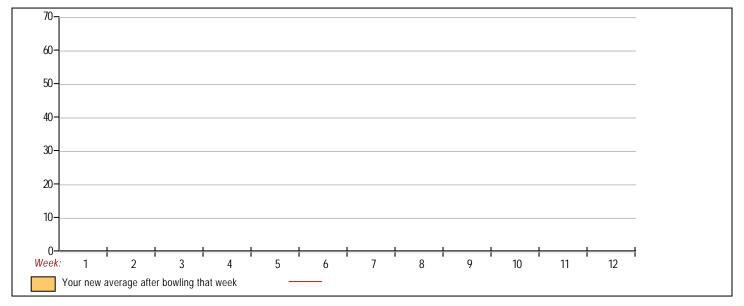
Avg of Game 1 Avg of Game 2 Avg of Game 3

 $\begin{array}{cccc} \text{High game of} & 0 & \text{on week} & 0 \\ \text{Low game of} & 0 & \text{on week} & 0 \end{array}$

High series of 0 on week 0 Low series of 0 on week 0 High average of 0.00 after bowling week 5 Low average of 0.00 after bowling week 5

High Scores by Game

Game #1: 0 on week 0 Game #2: 0 on week 0 Game #3: 0 on week 0



Classic Bowling Center

Lanes 1 - 32

Note: This report includes information through July 9 which is Week 5 of 12

Da	vid Hy's E	Bowlin	g Reco	rd - To	eam 2	8: Tea	m 28										
Week No.	Bowling Date	Old Avg	Old HDCP	-1-	-2-	-3-	Total	HDCP Total	Pins Gm	ıs	Average Ch New - Old	_		High Game	•	HDCP Game	HDCP Sers
1	06/11/24	bk197	0				0	0	0	0	- 0.00	=	0.00	0	0		
2	06/18/24	bk197	20	203	255	215	673	733	673	3	224.33 - 0.00	=	224.33	255	673	275	733
3	06/25/24	bk197	0				0	0	673	3	224.33 - 224.33	=	0.00	255	673	275	733
4	07/02/24	bk197	20	233	244	207	684	744	1357	6	226.17 - 224.33	=	1.83	255	684	275	744
5	07/09/24	bk197	20				0	0	1357	6	226.17 - 226.17	=	0.00	255	684	275	744

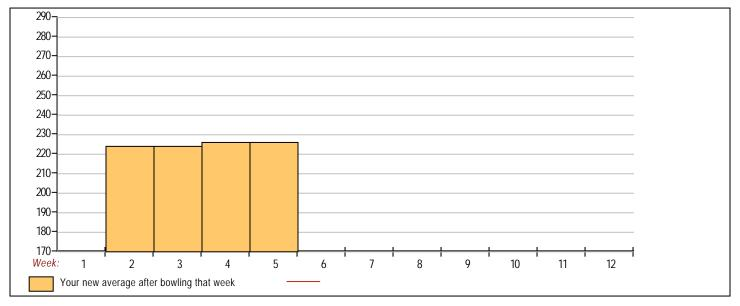
<100	100's	125's	150's	175's	200's	225's	250's	275's	300's
					3	2	1		
<400	400's	450's	500's	550's	600's	650's	700's	750's	800's
						2			

Avg of Game 1 Avg of Game 2 Avg of Game 3 218.00 249.50 211.00

High game of 255 on week 2 Low game of 203 on week 2 High series of 684 on week 4 Low series of 673 on week 2 High average of 226.17 after bowling week 4 Low average of 224.33 after bowling week 2

High Scores by Game

Game #1: 233 on week 4 Game #2: 255 on week 2 Game #3: 215 on week 2



Classic Bowling Center

Lanes 1 - 32

Note: This report includes information through July 9 which is Week 5 of 12

Da	<mark>vid Vuon</mark> g	's Bo	vling R	ecord	- Tea	m 28:	Team	28											
Week No.	Bowling Date	Old Avg	Old HDCP	-1-	-2-	-3-	Total	HDCP Total	Pins	Gms	;	Avera New -	ge Cha Old	_		High Game	High Sers	HDCP Game	HDCP Sers
1	06/11/24	bk165	0				0	0		0	0	-	0.00	=	0.00	0	0		
2	06/18/24	bk165	0				0	0		0	0	-	0.00	=	0.00	0	0		
3	06/25/24	bk165	0				0	0		0	0	-	0.00	=	0.00	0	0		
4	07/02/24	bk165	0				0	0		0	0	-	0.00	=	0.00	0	0		
5	07/09/24	bk165	49				0	0		0	0	-	0.00	=	0.00	0	0		

<100	100's	125's	150's	175's	200's	225's	250's	275's	300's
<400	400's	450's	500's	550's	600's	650's	700's	750's	800's


Avg of Game 1 Avg of Game 2 Avg of Game 3

 $\begin{array}{cccc} \text{High game of} & 0 & \text{on week} & 0 \\ \text{Low game of} & 0 & \text{on week} & 0 \end{array}$

High series of 0 on week 0 Low series of 0 on week 0 High average of 0.00 after bowling week 5 Low average of 0.00 after bowling week 5

High Scores by Game

Game #1: 0 on week 0 Game #2: 0 on week 0 Game #3: 0 on week 0



Classic Bowling Center

Lanes 1 - 32

Note: This report includes information through July 9 which is Week 5 of 12

Ra	ndy Vuon	g's Bo	wling F	Record	d - Te	am 28	: Team	28											
Week No.	Bowling Date	Old Avg	Old HDCP	-1-	-2-	-3-	Total	HDCP Total	Pins (Gms		Averaç New -	•	_		High Game	_	HDCP Game	HDCP Sers
1	06/11/24	bk173	0				0	0	0)	0	-	0.00	=	0.00	0	0		' <u></u> '
2	06/18/24	bk173	0				0	0	0)	0	-	0.00	=	0.00	0	0		
3	06/25/24	bk173	0				0	0	0)	0	-	0.00	=	0.00	0	0		
4	07/02/24	bk173	0				0	0	0)	0	-	0.00	=	0.00	0	0		
5	07/09/24	bk173	42				0	0	0)	0	-	0.00	=	0.00	0	0		

<100	100's	125's	150's	175's	200's	225's	250's	275's	300's
<400	400's	450's	500's	550's	600's	650's	700's	750's	800's

Avg of Game 1 Avg of Game 2 Avg of Game 3

High game of 0 on week 0 Low game of 0 on week 0

High series of 0 on week 0 Low series of 0 on week 0 High average of 0.00 after bowling week 5 Low average of 0.00 after bowling week 5

High Scores by Game

Game #1: 0 on week 0 Game #2: 0 on week 0 Game #3: 0 on week 0

