Classic Bowling Center

Lanes 1 - 32

Note: This report includes information through July 9 which is Week 5 of 12

All	ex Chuang	y's Bo	wling R	ecord	- Teal	m 12 :	Team	12											
Week No.	Bowling Date	Old Avg	Old HDCP	-1-	-2-	-3-	Total	HDCP Total	Pins Gm	ıs			ge Cha Old>			High Game	_	HDCP Game	HDCP Sers
1	06/11/24	bk174	0				0	0	0	0		-	0.00	=	0.00	0	0		
2	06/18/24	bk174	41	133	269	211	613	736	613	3	204.33	-	0.00	=	204.33	269	613	310	736
3	06/25/24	bk174	41	139	201	187	527	650	1140	6	190.00	-	204.33	=	-14.33	269	613	310	736
4	07/02/24	bk174	41	155	154	179	488	611	1628	9	180.89	-	190.00	=	-9.11	269	613	310	736
5	07/09/24	180	36	153	182	202	537	645	2165	12	180.42	-	180.89	=	-0.47	269	613	310	736

<100	100's	125's	150's	175's	200's	225's	250's	275's	300's
		2	3	3	3		1		
							700's		800's

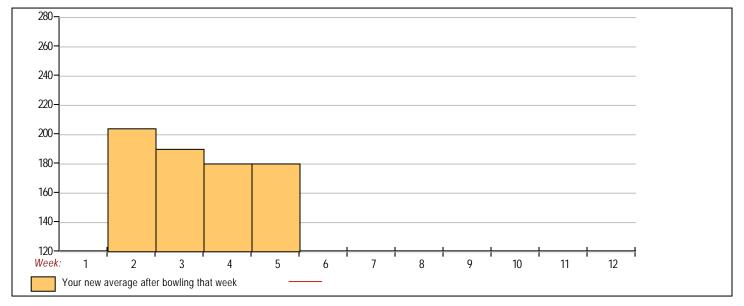
 Avg of Game 1
 Avg of Game 2
 Avg of Game 3

 145.00
 201.50
 194.75

High game of 269 on week 2 Low game of 133 on week 2 High series of 613 on week 2 Low series of 488 on week 4 High average of 204.33 after bowling week 2 Low average of 180.42 after bowling week 5

High Scores by Game

Game #1: 155 on week 4 Game #2: 269 on week 2 Game #3: 211 on week 2



Classic Bowling Center

Lanes 1 - 32

Note: This report includes information through July 9 which is Week 5 of 12

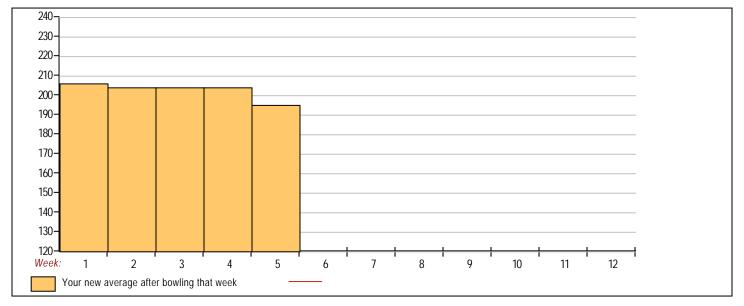
На	Harry Kwong's Bowling Record - Team 12: Team 12																
Week No.	Bowling Date	Old Avg	Old HDCP	-1-	-2-	-3-	Total	HDCP Total	Pins Gm	ıs		age Ch	ange -> +/-	High Game	High Sers	HDCP Game	HDCP Sers
1	06/11/24	bk186	30	161	229	228	618	708	618	3	206.00 -	0.00	= 206.00	229	618	259	708
2	06/18/24	bk186	30	208	182	220	610	700	1228	6	204.67	206.00	= -1.33	229	618	259	708
3	06/25/24	bk186	0				0	0	1228	6	204.67	204.67	= 0.00	229	618	259	708
4	07/02/24	bk186	0				0	0	1228	6	204.67	204.67	= 0.00	229	618	259	708
5	07/09/24	bk186	30	187	215	127	529	619	1757	9	195.22 -	204.67	= -9.44	229	618	259	708

<100	100's	125's	150's	175's	200's	225's	250's	275's	300's
		1	1	2	3	2			
<400	400's	450's	500's	550's	600's	650's	700's	750's	800's
			1		2				

High game of 229 on week 1 Low game of 127 on week 5 High series of 618 on week 1 Low series of 529 on week 5 High average of 206.00 after bowling week 1 Low average of 195.22 after bowling week 5

High Scores by Game

Game #1: 208 on week 2 Game #2: 229 on week 1 Game #3: 228 on week 1



Classic Bowling Center

Lanes 1 - 32

Note: This report includes information through July 9 which is Week 5 of 12

Ro	bert Lim's	Bowl	ing Red	cord -	Team	12: T	eam 12	?											
Week No.	Bowling Date	Old Avg	Old HDCP	-1-	-2-	-3-	Total	HDCP Total	Pins Gn	าร			ge Cha	_		High Game	High Sers	HDCP Game	HDCP Sers
1	06/11/24	bk186	30	190	179	172	541	631	541	3	180.33	-	0.00	=	180.33	190	541	220	631
2	06/18/24	bk186	30	195	177	171	543	633	1084	6	180.67	-	180.33	=	0.33	195	543	225	633
3	06/25/24	bk186	30	159	201	190	550	640	1634	9	181.56	-	180.67	=	0.89	201	550	231	640
4	07/02/24	181	35	198	174	178	550	655	2184	12	182.00	-	181.56	=	0.44	201	550	233	655
5	07/09/24	182	34	138	194	174	506	608	2690	15	179.33	-	182.00	=	-2.67	201	550	233	655

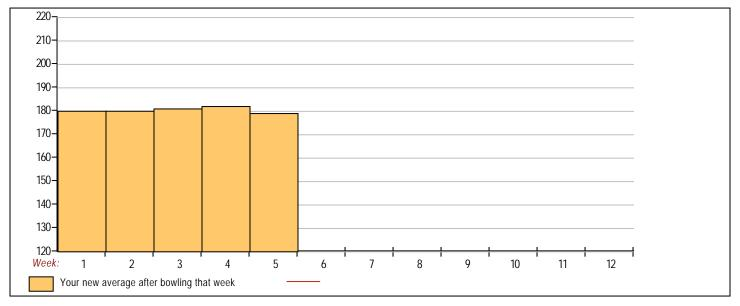
<100	100's	125's	150's	175's	200's	225's	250's	275's	300's
		1	5	8	1				
					600's		700's	750's	800's

Avg of Game 1 Avg of Game 2 Avg of Game 3 176.00 185.00 177.00

High game of 201 on week 3 Low game of 138 on week 5 High series of 550 on week 3 Low series of 506 on week 5 High average of 182.00 after bowling week 4 Low average of 179.33 after bowling week 5

High Scores by Game

Game #1: 198 on week 4 Game #2: 201 on week 3 Game #3: 190 on week 3



Classic Bowling Center

Lanes 1 - 32

Note: This report includes information through July 9 which is Week 5 of 12

All	bert V-Rib	eiro's	Bowlin	g Rec	ord - i	Team	12: Te	am 12								
Week No.	Bowling Date	Old Avg	Old HDCP	-1-	-2-	-3-	Total	HDCP Total	Pins Gm	ıs_	Average Change New - Old> +/-		High Game	High Sers	HDCP Game	HDCP Sers
1	06/11/24	bk152	61	121	155	159	435	618	435	3	145.00 - 0.00 =	145.00	159	435	220	618
2	06/18/24	bk152	0				0	0	435	3	145.00 - 145.00 =	0.00	159	435	220	618
3	06/25/24	bk152	61	174	133	127	434	617	869	6	144.83 - 145.00 =	-0.17	174	435	235	618
4	07/02/24	bk152	61	129	105	167	401	584	1270	9	141.11 - 144.83 =	-3.72	174	435	235	618
5	07/09/24	142	70				0	0	1270	9	141.11 - 141.11 =	0.00	174	435	235	618

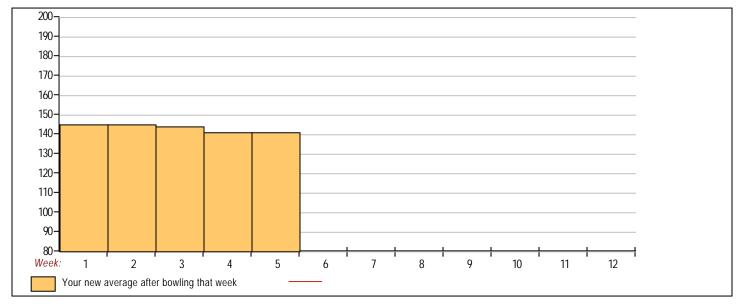
<100	100's	125's	150's	175's	200's	225's	250's	275's	300's
	2	3	4						
<400	400's	450's	500's	550's	600's	650's	700's	750's	800's

Avg of Game 1 Avg of Game 2 Avg of Game 3 141.33 131.00 151.00

High game of 174 on week 3 Low game of 105 on week 4 High series of 435 on week 1 Low series of 401 on week 4 High average of 145.00 after bowling week 1 Low average of 141.11 after bowling week 4

High Scores by Game

Game #1: 174 on week 3 Game #2: 155 on week 1 Game #3: 167 on week 4



Classic Bowling Center

Lanes 1 - 32

Note: This report includes information through July 9 which is Week 5 of 12

Ту	Tylon Leung's Bowling Record - Team 12: Team 12																		
Week No.	Bowling Date	Old Avg	Old HDCP	-1-	-2-	-3-	Total	HDCP Total	Pins	Gms		Avera New -	ge Ch	_		_	High Sers	HDCP Game	HDCP Sers
1	06/11/24	bk209	0				0	0	()	0	-	0.00	=	0.00	0	0		
2	06/18/24	bk209	0				0	0	(0	0	-	0.00	=	0.00	0	0		
3	06/25/24	bk209	0				0	0	(0	0	-	0.00	=	0.00	0	0		
4	07/02/24	bk209	0				0	0	(0	0	-	0.00	=	0.00	0	0		
5	07/09/24	bk209	9				0	0	()	0	-	0.00	=	0.00	0	0		

<100	100's	125's	150's	175's	200's	225's	250's	275's	300's
<400	400's	450's	500's	550's	600's	650's	700's	750's	800's

Avg of Game 1 Avg of Game 2 Avg of Game 3

 $\begin{array}{cccc} \text{High game of} & 0 & \text{on week} & 0 \\ \text{Low game of} & 0 & \text{on week} & 0 \end{array}$

High series of 0 on week 0 Low series of 0 on week 0 High average of 0.00 after bowling week 5 Low average of 0.00 after bowling week 5

High Scores by Game

Game #1: 0 on week 0 Game #2: 0 on week 0 Game #3: 0 on week 0

